

社会经济研究中心 SOCIO-ECONOMIC RESEARCH CENTRE

Quarterly Economy Tracker (Jan-Mar 2022)

Is Malaysia in Multitude Shocks?

Lee Heng Guie
Executive Director

12 April 2022

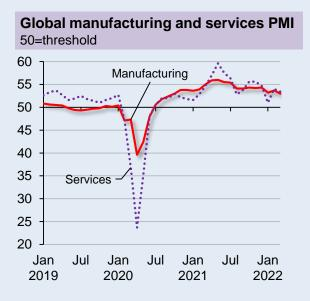
Outline

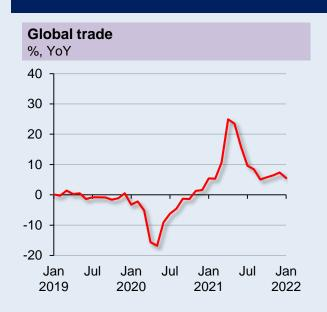


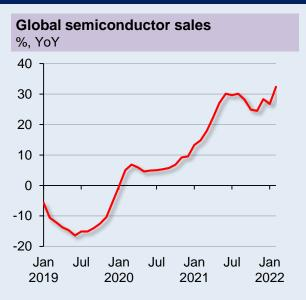
A disrupted global recovery, war-induced shocks and higher inflation



- Barometer Q1 2022 suggests slowing momentum
- Prolonged supply chain disruptions were further worsened by Russia's invasion of Ukraine-induced massive negative supply and price shocks
- Persistent high inflation and oil price shocks represent a double-blow to the world economy
- A sharp slowdown in China could dampen regional exports
- Global stagflation pressures are now a serious risk







Source: International Monetary Fund (IMF); World Bank (WB); Markit; CPB Netherlands; Semiconductor Industry Association (SIA)



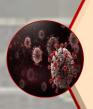
New negative supply shocks layered on top old shocks





2. Inflationary pressures

- Higher and longer inflation
- Supply chain disruptions and rebound in demand post pandemic



well as industrial metals surged on supply uncertainty. harsh sanctions and supply

1. Soaring energy and

commodity prices

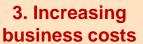
Prices oil, gas, wheat, soya bean, maize as

disruptions



4. Financial markets

- The war uncertainty causes financial flows volatility
- Investors flight to safety assets (bonds, gold and hard currencies)



- Cascading price effects on raw materials and inputs
- Logistic costs and shipping rates higher



- The US Fed has began its interest rate normalization journey
- Other central banks also on High Alert





Russia-Ukraine conflicts induced shocks to the world economy

GLOBAL ECONOMY



Russia: 1.8% of world GDP

- Negative supply and oil shocks are a double-blow to the global economy
- Harsh sanctions may hit the European countries
 (Nearly 25% of crude oil and 40% of gas imported from Russia)¹





- Third largest oil producer
- Largest exporter of oil and petroleum products
- Second largest crude oil exporter



Fertilizer
Russia (~13%)⁴

OIL OIL OILOR









World's largest supplier (~18%)

learly 1

1/4

Global exports³



Sunflower oil
Ukraine (~50%)⁴





Oil and gas; wheat; corn; soybean; industrial materials





Worsen global supply chain disruptions such as semiconductor grade neon, palladium



Higher business costs and consumer inflation

Persistent volatility



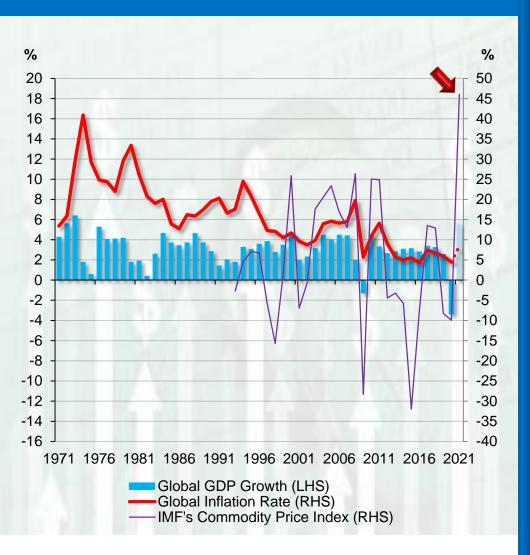
Global financial and foreign exchange markets



Energy and commodities market



Stagflationary pressures are now a serious risk





Globally...

- High and longer inflation in advanced economies (US: 40-year high at 7.9% in Feb; Eurozone: record high at 7.5% in Mar)
- New supply shock layered on top of old supply shock
- The US Fed embarks on interest rate tightening
- The risk of monetary policy mistake could cause the next recession in the US



Malaysia ...

- · Core inflation trending up
- First round price increases; second round may ensue from higher minimum wage and also if fuel subsidy rationalisation kicks in
- BNM's monetary stance: Balance between supporting growth and anchor inflation expectations

Source: World Bank; International Monetary Fund (IMF)





Malaysia's economic recovery remains on track

- Stronger revival in domestic demand
- Rebound in services and construction sectors
- Headline and core inflation will move higher



How's Malaysia affected by Russia-Ukraine war and oil shock

THE MALAYSIAN ECONOMY



Russia-Ukraine's war on external trade

Muted direct impact



Malaysia-Russia: Total external trade at 0.4% (Exports: 0.3%; Imports: 0.5%)

Malaysia-Ukraine: Total external trade at 0.1%

Indirect impact could be disrupting



Higher prices on wheat, corn and chemical fertilisers -> costlier animal feed, fertilisers, pesticides, flour and other raw materials etc.



Shipping route disrupted, resulted a heavy build-up of vessels waiting → higher shipping charges and freight rates



Higher oil-related revenue will be **offsetting by bloated fuel subsidies** and possibly other subsidies



EU may purchase more palm oil as a result of shortages in rapeseed and sunflower oil from Ukraine

Financial market



Spillover transmission through global financial markets



Domestic financial market may experience volatility



Flight to quality as investors lighten their portfolio



Ringgit to remain weak

Direct and indirect impact on business and consumer

The COVID-19 pandemic-induced impact

Post the COVID-19 pandemic with Russia's invasion in Ukraine-inflicted shocks



Supply chain disruptions



Worsen supply chain disruptions



Logistic and shipping rates Input and raw material costs



- Possibly further increases in logistic and shipping rates
- Input and raw material costs



Increased business costs, including electricity tariff surcharge



Still rising business costs; dampen production and margin



Shortage of manpower



Rising inflation risk



Consumer demand is on the mend



Still manpower shortages



Second round of inflationary pressures



Higher cost of living crimps households' disposable income (purchasing power)

New cost drivers



New minimum wage



Multi-tier levy



Act 446 Higher interest rate



What are the impact on industries?

Export-oriented industries

Domestic market-oriented industries



External demand will slow if the global economy tanks



Services sector (tourism, retail, transport and aviation) – Benefit from pent-up demand, borders reopening amid increased operating costs



Higher freight and container rate and logistic costs (such as warehousing, forwarding, haulage and landside charges) hit cost



Construction sector – Higher prices of building materials may cause delay/postpone/stalling of projects



Supply chain disruptions



Agriculture and livestocks – Higher cost of fertilizers, pesticides and animal feed; shortage of workers, minimum wage



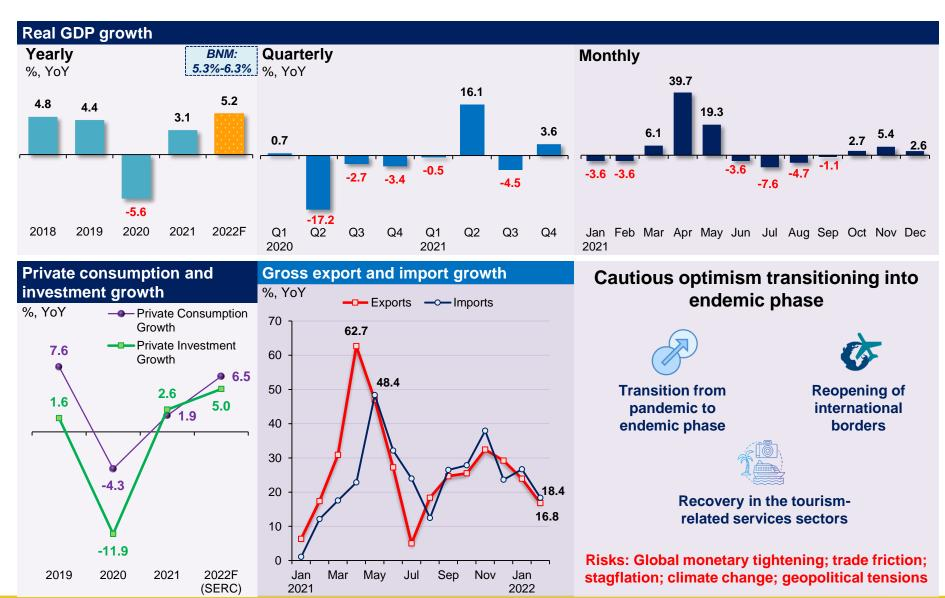
Plantation sector – workers shortage, higher cost of fertilizers and pesticides

 EU may force to buy more palm oil due to the shortage of sunflower and rapeseed oils

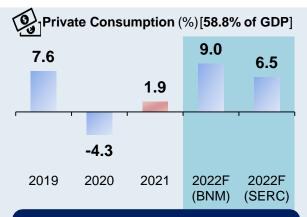


Manufacturing sector – Higher minimum wage, raw material costs, shortage of workers, logistic cost

Malaysia's economic recovery continues but downside risks remain



Revived domestic demand to spearhead growth



- Pent-up demand, cash handouts and EPF withdrawal
- Recovery in income and employment
- Inflation and living cost concerns dampen consumer sentiments



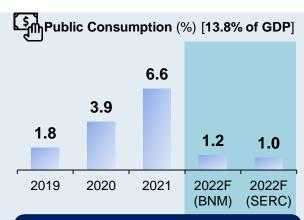
 Increase in fixed assets spending on transportation, public utilities, healthcare and education



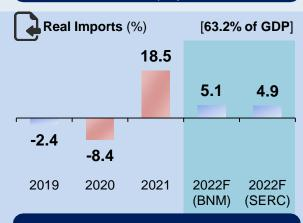
- Resumption of existing projects and commencement of new capital spending by businesses
- Increased costs, manpower shortages and external uncertainity



- Continued external demand from key trade partners
- Strong global demand for E&E products
- Improvement in commodity production



- Slower growth in emoluments
- Contraction in supplies and services expenditure
- Supported by COVID-related spending
- · Allocation for small projects

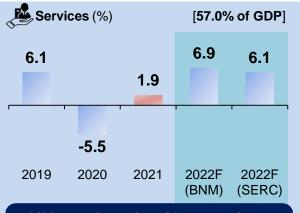


- Continued expansion of manufactured exports
- · Improvement in domestic demand



Note: Figure in parenthesis [] indicates share of GDP in 2021 Source: DOSM: BNM: SERC

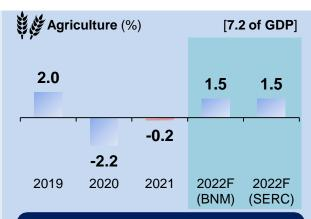
Faster growth expected in services and construction sectors



- Lifting of nationwide containment measures
- A gradual recovery in tourist arrivals
- Demand for data services



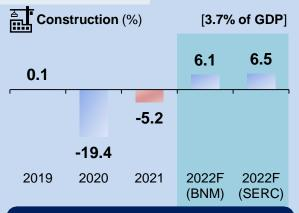
- Strong order books in the **E&E sector**
- Growing production in the constructionrelated and consumer-related manufacturing clusters



- Higher oil palm production
- Continued strong expansion in livestock and other agriculture subsectors



- Operationalisation of new facilities and higher production in existing facilities
- End of OPEC+ oil output cut agreement



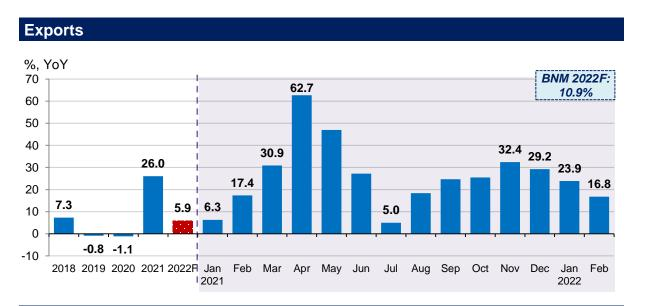
- Ongoing large infrastructure projects and small-scale projects
- New housing projects and launches
- Existing and new commercial and industrial projects



Note: Figure in parenthesis [] indicates share of GDP in 2021 Source: DOSM: BNM: SERC

Socio-Economic Research Centre

Exports still growing, albeit normalising to long-term trend



trade approaches its pre-pandemic long-run trend

Growth should moderate as



Supply-side issues such as semiconductor scarcity and port backlogs may strain supply chains and weigh on trade in particular areas

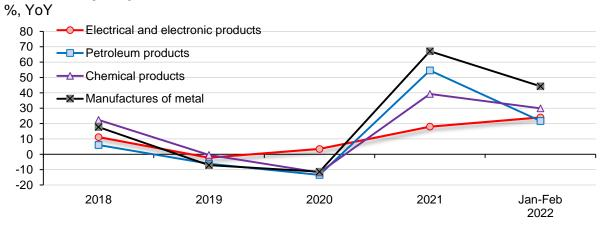


RCEP came into force for Malaysia on 18 March 2022

Malaysia aims to ratify CPTPP by 3Q 2022

Major export products group

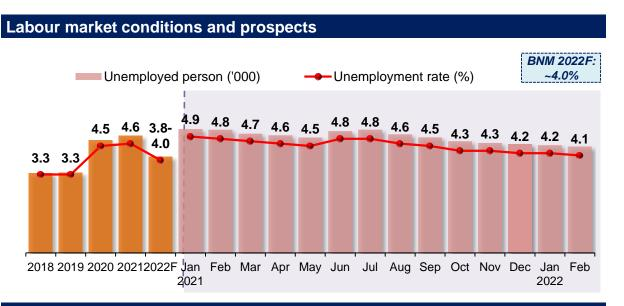
Selected export products



Source: DOSM; MOF; SERC estimates



Labour market is gradually recovering



Average salaries and wages per manufacturing employees



Source: DOSM; SERC estimates



Unemployment rate has eased from the highest rate of 5.3% in May 2020 to 4.2% in Feb 2022

However, skill-related underemployment stood high at 37.5% of employed persons with tertiary education; time-related underemployment at 1.9% in 4Q of 2021



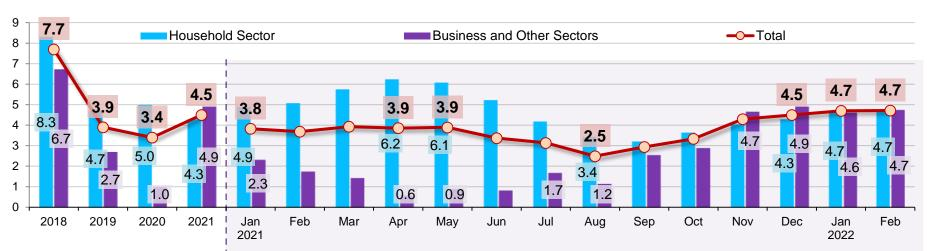
Revived economic and business activities will strengthen manpower demand, helping a steady recovery in the labour market

Caution: Uneven state of recovery in some sectors (travel, retail and aviation) as well as the continued labour displacement by digital technology disruptions

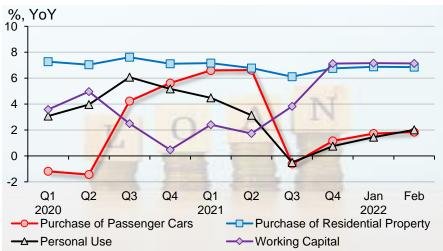
Business and household loan demand is picking up



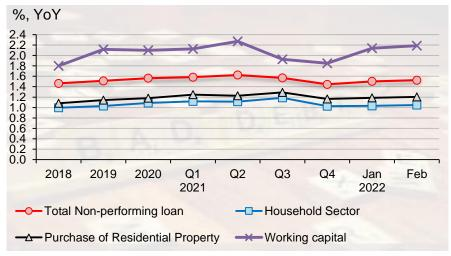
%, YoY



Loan outstanding by purpose



Non-performing loan ratio



Source: BNM



Rising energy and non-energy prices as well as supply disruptions have resulted in higher and longer inflation







Price and cost pressures are top of concern for consumers and businesses. Sustained high costs will inevitably feed through onto consumers



Elevated producer prices

suggest a sustained passthrough of increased costs onto consumers



The energy transition could also drive up prices in the long term. **Future driver**: Carbon taxes and the cost of complying with new regulations will increase the cost of supply, and, again, it is consumers who will pay

Producer prices



Source: DOSM; MOF; SERC estimates

Brace for further price hikes in 2022

Selected common consumer goods



Prices have increased...

Malaysia (average RM)	Dec 2019	Dec 2021	Feb 2022
Mustard flowers (choy sum) (kg)	7.12	8.09 ↑	8.17 ↑
Tomatoes (kg)	5.19	5.83 ↑	6.78 ↑
Papaya (kg)	3.38	3.92 ↑	3.96 ↑
Egg (Grade A) 10 units	3.89	4.45 ↑	4.44
Indian mackerel (kg)	15.29	16.31 ↑	16.58 ↑
Chicken (kg)	8.03	9.54 ↑	9.46
Beef (kg)	31.95	35.53 ↑	35.76 ↑
Prawns (8 - 12 cm) (kg)	30.18	32.79 ↑	34.06 ↑
Milo (cup)	1.99	2.09 ↑	2.15 ↑
Sweetened creamer milk (500g)	2.82	3.06 ↑	3.19 ↑
Cooking oil (5kg)	20.98	29.57 ↑	29.54
Fish in tomato sauce (425g)	7.60	7.98 ↑	8.13 ↑
Refrigerator (2-door, 280-300L)	1,381	1,439 ↑	1,451 ↑
Men's hair cut (each)	10.78	12.83 ↑	13.08 ↑

Source: DOSM

Malaysia's shipping freight rates

USD	Pre-pandemic		Pandemic		Current	
Route	20ft	40ft	20ft	40ft	20ft	40ft
Europe	2,000	4,000	11,000	22,000	8,500	17,000
China	200	400	1,200	1,800	1,200	1,800
North America	6,000	11,400	22,000	41,000	15,000	28,500

Note: Pre-pandemic: Prior to March 2020; Pandemic: March 2020 – 2021; Current: March 2022

Source: MNSC

Building materials





RM35/m3 or around 15.6% on all grades



Cements rebate



RM70/mt or *indirect increase* of 25.5%



Sand



RM20/tonne



Different materials made bricks



10-20 sen per piece (50%-100% increase)



PVC pipes



100%-250% from RM20-30 to RM60-70 for 6 meters PVC pipe

Source: Various

	31 Dec 2021	1 Apr 2022	
Billets	2,600-2,700	3,200-3,300	
Steel bars	2,950-3,100	3,450-3,600	

Source: MITI

Supply-side and monetary measures to contain inflation and anchor inflation expectations

1. Gradual and Measured Pace of Interest Rate Increases

- Cost-push pressures on core inflation
- An area of policy concern input cost pressures that could rapidly be transmitted to retail inflation as demand strengthens

2. Government's Policy Interventions

- · Reduction in duties and tariffs
- Temporary price ceiling and controls. But, price controls distort the working of the market and can exacerbate price increases
- Ease imports restriction to augment existing supplies
- Subsidies on essentials food, energy and transportation
- Buy "Made in Malaysia" products

3. Staggered Price Increases

- Fuel subsidy rationalisation be implemented on a gradual and measured pace
- Moral suasion businesses and manufacturers to announce price increases on a stagger manner to avoid bunching prices increase
- Price surveillance, enforcement and check on price manipulators

4. Supply-sides Policies (medium- to long-term)

- Supply-side policies through freer market entry and deregulation would make firms more productive and competitive
- Reduce high imports dependency on agricultural commodities: Imports Dependency Ratio (IDR) exceeding 50.0%: cuttlefish (52.2%), fresh milk (53.5%), round cabbage (63.6%), chilli (72.4%), beef (78.1%), ginger (81.5%), mango (86.2%) and mutton (90.4%)
- For example, smart technology farming and large scale food production as well as downstream processing to reduce food imports
- Agricultural logistics and delivery system along the whole supply chains should be strengthened to curtail the influence of the middlemen

Enhance Economic and Financial Resilience for Future Shocks

- ➤ Be more prepared to withstand future financial, economic and non-economic shocks such as health, geopolitical tensions and climate change
- Reflect on current structural issues and constraints; recalibrate and undertake politically feasible reforms to deliver a more inclusive, resilient, and sustainable future



Leaner Government and Rebuild Public Savings

- Rebuild large fiscal space get leaner and rebuild savings for rainy days
- Spending on operating and development expenditures must be closely scrutinized and prioritized to ensure that they are productive
- Targeted fuel subsidy and cash assistance
- Unsustainable deficits and public debt would have negative effect on households' savings and private investment



Politically Feasible Tax System Reforms

- Tax system must reward greater work efforts and productivity
- Relying less on labour and capital income taxes
- More on consumption taxes would encourage household savings



Reduce Compliance and Regulatory Costs

- Policy certainty, transparent and good governance
- Too many taxes, regulatory and compliance costs raise costs and discourage reinvestment
- Reforming regulations with high compliance costs, not simply reducing the number of regulations



Gaps in the Education Sector

- Improving the delivery and quality of online education
- Enhance manpower quality with appropriate skills through better enhancement framework of TVET



Inadequacies in the Healthcare Sector

- Increase expenditure in public healthcare (4.7% of GDP in 2020)
- A universal healthcare system must be given priority
- A leaner, efficient and capable healthcare administrative structure to maintain the quality of access and affordable healthcare services



Gaps in Social Protection System

- Social assistance schemes rose from 95 in 2012 to 137 in 2020
- Fragmentation and duplication of programs
- Streamlined, better targeting, and strengthened administration mechanism and effective delivery to the beneficiaries using digital technologies



Aged Care Reforms and Retirement Savings

- In 2020, 10.3% of total population (3.4 million persons) aged 60 vs. 7.9% in 2010
- Ageing impact on labour participation and productivity; fiscal budget – healthcare and revenue
- Adequate social safety net to protect as well as supplement for the essential needs for needy elderly (public healthcare, housing, transportation, long life learning program and community care centres for the elderly)
- Maintain a clear focus on the long-term best interests of EPF members to ensure that consistent better dividend payment while preserving contributors' savings and safeguard their interests and retirement.
- Proper financial planning awareness; develop more retirement investment financial products; and provide tax concessions to incentivise more voluntary retirement savings



Reset Agriculture and Rural Farming

- Climate change and a risk of food scarcity (food security) necessitates total fundamental transformation of agriculture
- Modern and smart farming for increased productivity via digitalised technology, and developing robust supply chain for agricultural products
- Bolder farm land reforms (longer land leasing) to improve the efficiency of land allocation
- Agricultural logistics and delivery system along the whole supply chains should be strengthened to curtail the influence of the middlemen



Invest in Sustainable Future

- Trade complexity, climate change, healthcare and ageing population
- Accelerating digitalisation and technology and automation
- Accelerating the transition towards green investment and growth
- Environmental, Social and Governance (ESG)

- Focus on R&D in agricultural products to increase high value-added food production and export potential
- Launching of programs such as One Village, One Product or One District, One Product could create local employment and rejuvenate rural economies





社会经济研究中心 SOCIO-ECONOMIC RESEARCH CENTRE

谢谢 THANK YOU

Address: 6th Floor, Wisma Chinese Chamber,

258, Jalan Ampang, 50450 Kuala Lumpur, Malaysia.

Tel : 603 - 4260 3116 / 3119

Fax : 603 - 4260 3118

Email: serc@acccimserc.com

Website: http://www.acccimserc.com